

# Low-tech Augmentative and Alternative Communication for adults

Compass Assistive Technology Service

Helen Paterson and Samia Malik (SLTs)




#### Who Are We?

- Compass is the specialised AAC service for adults in West London
- We work in the community and with inpatients at RHN
- Visit our website for information on our referral criteria and to make a referral



#### Key learning points

- To gain an awareness of the range of low tech AAC systems and strategies available
- To consider the factors involved in creating a lowtech AAC system
- To be able to create a low-tech AAC system independently



#### Agenda

- 1)Introduction to low-tech AAC
- 2) Systems for pointing
- 3) Systems for alternative access
- 4) Using symbol vocabulary
- 5) Tips and tricks



#### What is AAC?

**AAC=** Augmentative and Alternative Communication, is made up of:

**Augmentative**= supports/adds to speech

**Alternative**= instead of speech

**Communication=** in AAC this means using words or symbols to get the message across.



#### Types of AAC

Unaided: no equipment required e.g. facial expression, body language, gesture, signing

Aided: some equipment/tool is used

Low tech: paper based, not electronic (e.g. books and charts)

Mid tech: electronic, batteries required, voice output (e.g. Big

Mack, Go Talk)

High-tech: most complex, mains charging required, voice output (e.g. Grid Pad)

### Why are low-tech aids important?

#### When high tech AAC is not accessible:

- in the bath
- acute hospital admission
- respite stay
- travelling on transport



- It can be quicker and more easily accessible than a person's high tech system
- Some people prefer using low-tech

#### Considerations for low-tech AAC

- Functional use
- Access
- Language skills text, symbols or both?



#### Functional use

 Why do they want to use it?


Who will they use it with?

Where will they use it?



#### Access

- Can they point to a chart with their fingers?
- Can they use another part of their body/gesture?
- How do they indicate 'yes'?
- Do they have any hearing or visual difficulties?



### Language skills

- Can they spell?
- Can they identify whole words?
- Do they need symbols?

How many symbols can they manage on a

page?

| Α | В | С | D | Yes |   | New word               |
|---|---|---|---|-----|---|------------------------|
| Ε | F | G | Н | No  |   | That is wrong          |
| T | J | K | L | М   | N | Start again            |
| 0 | P | Q | R | S   | Т | I need the<br>bathroom |
| U | ٧ | W | X | Υ   | Z | l am<br>uncomfortable  |

#### AAC systems for pointing/direct access



#### AAC systems for pointing/direct access

- There are many systems you can choose from
- You may need to create a hybrid that works for your client
- Remember to consider functional use, access and language



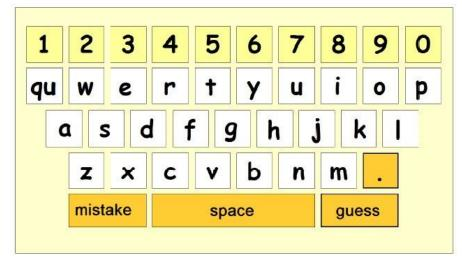
#### **Text-based AAC**

#### **KEY QUESTIONS:**

- Are uppercase or lowercase letters more familiar?
- Has a keyboard been used before? Is QWERTY or ABC preferred?
- Which colour combination is easier to read?
- How much movement is required to point to the letters? Which size is easier to see and reach?
- Where should the chart be positioned?
- Font size?

#### Text-based AAC





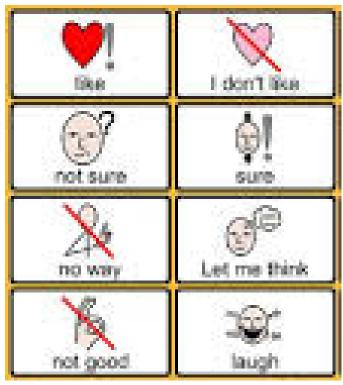
ABCD QWERTY

#### **Phrases**

- Emergency phrases Such as "I'm going to have a seizure" or "I'm in pain"
- Partner Instructions Such as "I need a minute" or "It's not on my device"
- Discourse Functions Such as "See you later" or "Excuse me"
- Questions Such as "Why is that happening?" or "Can we hang out again?"
- Predictable Routines 'Medicine time'

# Adding phrases to charts






# Topic boards

| People            | Places         | Thing               | Time                | Question          | Describe            | Action            |
|-------------------|----------------|---------------------|---------------------|-------------------|---------------------|-------------------|
| Family            | Home           | Food                | Now                 | Who?              | Looks like          | Need or<br>Want   |
| Friends           | School         | 17                  | Before/<br>Past     | What?             | Used for            | Help              |
| Classmate         | Work           | Radio/<br>Music     | Later/<br>Future    | When?             | Size                | Tell              |
| Co-<br>worker     | Shopping       | Transpor-<br>tation | Minutes<br>or Hours | Where?            | Shape               | Do                |
| Medical           | Medical        | Phone               | Week or<br>Month    | How?              | Location            | Fix               |
| Community         | Community      | Computer            | Year                | Why?              | Something I<br>have | Talk<br>about     |
| Something<br>else | Something also | Something<br>also   | Something<br>else   | Something<br>else | Something<br>else   | Something<br>else |

# Visual Scene Displays

- Photographs that depict familiar environments, objects, activities or people that allow learners to convey a message that relates to the scene
- Make them personally relevant
- Include the person in choosing the photo/taken the photo and generating the utterances
- VSDs support emerging communicators and context-based communicators who have difficulty comprehending grid-based communication systems-e.g. aphasia and LD

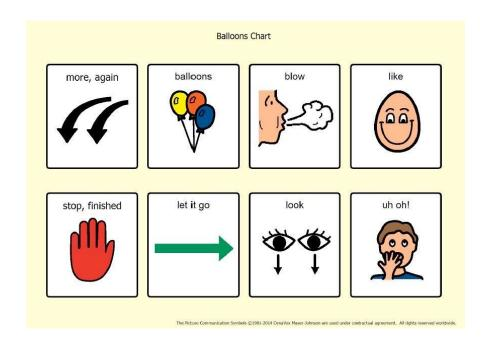


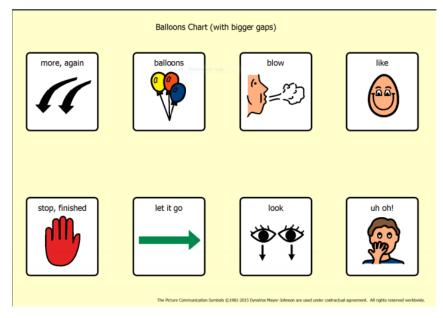
| Sierra          | My grand daughter |
|-----------------|-------------------|
| years old       | Denver            |
| Carving pumpkin | Halloween         |

#### Access difficulties



# Spacing






Change the layout to fit the skills

– you can point with your fingers,
thumb, fist, eyes.

Smaller and further apart might help increase accuracy.

# Spacing




## Key guard or stylus





# Colour coding- for minimal access direct



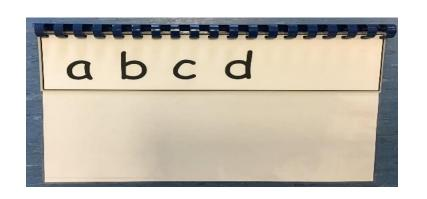
- ABC layout
- Coded Access the small chart requires a smaller range of movement. Point to the NUMBER then the COLOUR to indicate the letter on the bigger chart
- The small encoded chart only requires a small movement to point to the numbers and colours.
- Coded access will add complexity to the task.

# Partner scanning

#### **Listener Mediated Scanning Charts**

- These charts are used when the person doesn't have the physical movement to point to the letters.
- They may also have visual difficulties meaning that they cannot see the letters.
- The communication partner will read the options aloud. The person will need a reliable way of indicating 'YES'.

# Partner scanning: examples



- Flipchart
- Simplifies the array of letters to choose from

| Row<br>A    | A | В   | С   | D   |       |    |
|-------------|---|-----|-----|-----|-------|----|
| Row<br>E    | Ε | F   | G   | Н   |       |    |
| Row         | ı | J   | K   | L   | M     | Ν  |
| Row<br>O    | 0 | Р   | Q   | R   | S     | Т  |
| Row<br>U    | U | V   | W   | X   | Υ     | Z  |
| Row<br>No.s | 0 | 1 2 | 3 4 | 567 | 7 8 9 | 10 |

Colour coded for listener mediated scanning (red row, yellow row etc)

# Partner scanning: how?

THERE MUST BE a way of communicating 'yes'



There are two ways of making selections:

1. The individual **waits** until they see/ hear the desired option and then indicates '**yes that's the one I want**' by an agreed movement or vocalisation, or by activating a single message voice output communication aid that says "yes" or similar.

or

2. The individual communicates 'no' after each option offered (by an agreed movement or vocalisation, or even by activating a second single message voice output device) until they see and / or hear the desired option and then indicates 'yes that's the one I want'.

# Yes & no responses

- -Ensure all agree
- -Unconventional gestures are ok
- -Some examples include: eyes up for yes/down for no, hand raise for yes, looking at yes/no cards
- -Put it on chart/in a book









### Partner scanning: key questions

- How does the person indicate 'yes'?
- Does the person need to see and hear or hear the letters read aloud or just see the letters pointed to (visual + auditory scan/auditory scan/visual scan)?
- Does the communication partner need to write down the letters as they go along to keep track?
- How is an error or mistake addressed?
- Does the person mind if I predict what they want to say?

# Partner scanning: phrase lists and books

Please read through these and the person can tell you which one she/he needs-it is quicker if you check the category with them first e.g. A,B,C or D

- A. Emergency/IMPORTANT!
- 1. Call my husband
- 2. Call Paramedics
- 3. I need medicines
- 4. Toilet
- 5. Drink
- B. Wash related:
- Wipe my face
- Wipe my nose
- 8. Wipe my mouth
- 9. Brush my teeth
- Wash my hair
- 11. Brush my hair
- 12. Put Vaseline on my lips
- 13. Medicines

#### C. Comfort:

- 14. I am uncomfortable
- 15. Move my arms
- Move my legs
- 17. Move my head
- 18. Reposition me

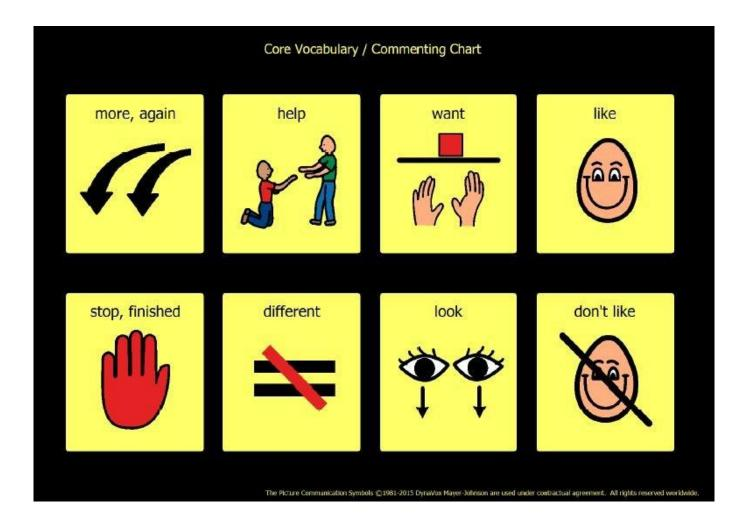
# Partner scanning: PODD



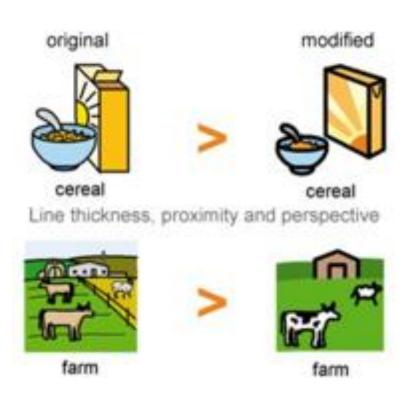
# Partner scanning: communication book




### Vision



## Visual impairment symbols sets









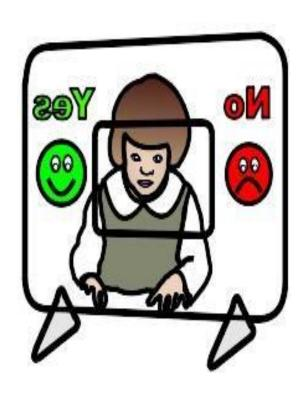



Widgit PCS

#### Tactile letter charts



# **Eye pointing**





#### E-tran frame



- Position the frame between yourself and the user
- The user will look at the letter they want and you will follow their eyes
- Symbols can also be used

## E-tran frame: encoding

Encoding is used to make it clear which letter/symbol they

are looking at.



#### Steps for the user:

- 1. Look to the group of letters/symbols
- 2. Identify which letter/symbol you want by **looking towards the colour of the group it is in** e.g. Look at block ABCDEF, then look at YELLOW indicates 'B'.

## E-tran frame: key questions

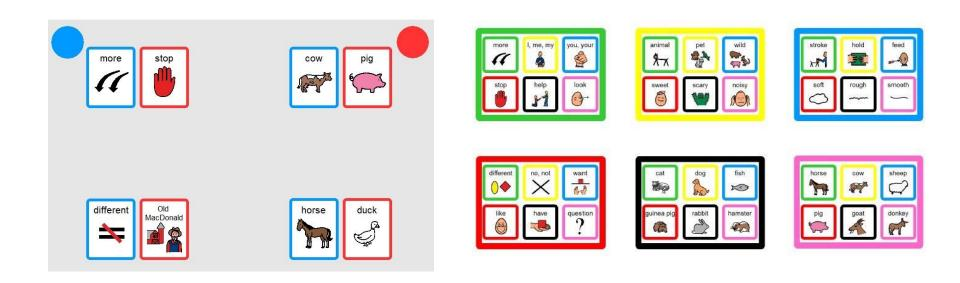
Can all the colours be seen?

Is the person colour blind?

 Can the person move their gaze from left to right and up and down?

Where is the best position for the chart?

## **Encoding types**



**Encoding with dots** 

**Encoding with outer borders** 

## E-tran frame: tips


- When someone is communicating using eye pointing, make sure you give them feedback on where you think they are looking as you respond.
- It can be helpful to make a statement such as:
- "I think you are looking here [tap the symbol]"
- "I think you're telling me the letter m"
- "You're looking at the bed symbol"

## E-tran frame: encoding with phrases

Speak Book is available at: http://www.speakbook.org/




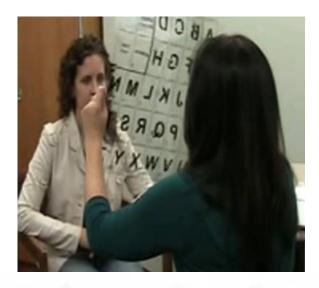
# Combined access- eye pointing then scanning



Available at: http://amyandpals.com/communication-boards/

### **EyeLink**





Have the patient at the same time as you focus on the smiley face in the middle of the sheet.

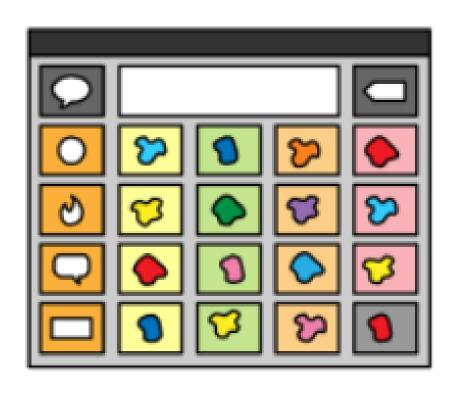
Then, have the patient focus on the first letter of the desired word.

Move the sheet until your eyes "link" with the patient's through the desired letter. It should be a straight line between you, the letter and your patient's eyes.

# Head movement: laser pointer attached to head/glasses




## Symbol Vocabulary



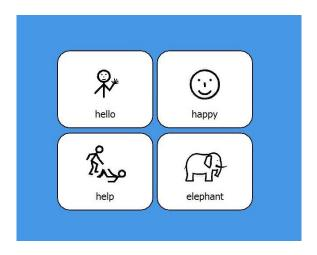
### When to use symbols

- -Symbols represent ideas and words a person want to talk about
- -For people who have language or cognitive difficulties or English is not a first language
- -Iconicity some things are not easily 'photographable'
- -It is handy if people use a **similar picture language** rather than everyone using different ones


## Symbol sets




**PCS** 



Makaton



**Symbol Stix** 



Widgit



#### Meal Time



## PCS In Context

#### ThinLine - In Context




- Created for the Stroke and Brain Injury vocabulary in Compass
- Illustrative images featuring various contexts applicable to adult living

Boardmaker\*

## Hierarchy of symbol recognition

Most important when recognising symbols:


- The individual's experience
- The individual's ability to learn
- 'Iconicity' of the symbol
- Information available at: https://www.talkingmats.com/the-hierarchy-of-visual-representation/



## Choosing symbols

#### Think about:

- what they have used before
- symbol system on their high tech device if they have one
- the dangers of 'free' symbols-uurgh!



#### What about photos?

- The detail in a photograph can make it difficult to perceive the image and they may find it easier to see a symbol.
- ASD clients can have weak central coherence
- BUT photographs can be a great way to represent specific things on a communication chart e.g. mum

cookie





#### Choosing vocabulary

- Know the individual's preferences
- Identify and analyse daily routine
- Communication needs/opportunities in various environments
- Consider communication partners
- Use a tool such as Talking Mats to generate vocabulary



### Symbol users: communication books

- Many types with different layouts
- No right or wrong format
- Must meet the communication need



#### Organising vocabulary

- Tailor to individual needs
- Consider learning vs function
- Variety of ways to organise symbol vocab based on:
- > Activity
- Category
- Language
- Language (core focus)
- Specific approaches: PECS and PODD

#### Organising vocabulary: activity

- Grouping is based on activity/situation
- This provides contextual cues for users
- Works well for predictable communication
- Limiting for users that need to express unique opinions/ideas
- Example: 'At home' folder on home page



Opens onto a page with more vocab with some sentence starters



#### Organising vocabulary: category

- Requires categorisation skills
- Noun-based
- Works well for requesting items
- Limiting for users that need to express unique opinions/ideas

Works well in conjunction with language based

organisation



### Organising vocabulary: language

- Grouping is based on linguistics
- Encourages language and literacy development
- Allows for flexible and unique expression



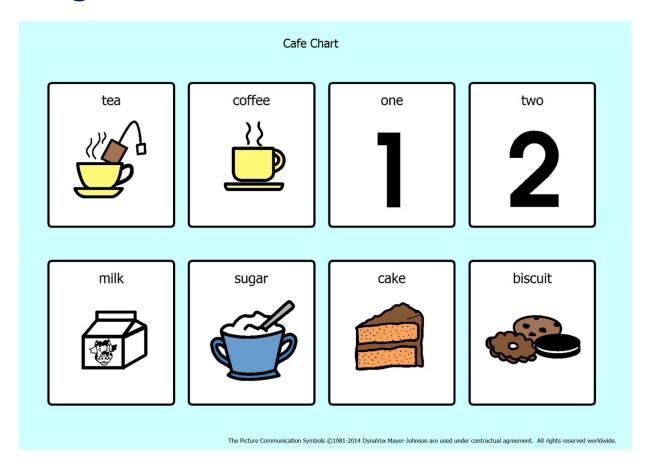
## Organising vocabulary: core words

- Core vocabulary (verbs, pronouns, adjectives, prepositions)
  - Frequently used words (80%)
  - Small number of words (400-500)
  - Use across contexts and environments
  - Various parts of speech
  - Need symbols to depict them

- Fringe Vocabulary
  - Infrequently used words (20%)
  - Large number of words (thousands)
  - Topic and situation specific
  - Mostly nouns
  - e.g. 'Can we go to Starbucks to get a Latte?'


#### **Demonstration**

#### Fringe based communication chart



#### Demonstration

#### Fringe & core communication chart



## Core & fringe book




# PECS - Picture Exchange Communication System





Request an item



Receive the item


# PODD (Pragmatic Organisation Dynamic Display)



## Consistency of placing


- Make sure you put the same words in the same places e.g. 'more' in top left corner of every page.
- Plan for the future when designing a communication chart
- If you feel that someone can only cope with ten symbols for now but that you would like to move them on - create a chart with ten cells now, and hide the other spaces..

## Consistency examples



I can only manage 8 now..

...I might manage more later..



#### **AAC Colour schemes**

- Colour can help to make the symbol stand out on a page.
- High contrast colours like yellow and black can help some people to see the symbol more clearly.
- Colour coded system can relate to whether the word is a noun, verb, adjective etc.
- Examples of such systems include the <u>Fitzgerald key</u>

The modified Fitzgerald key is as follows:

- Blue: Adjectives
- Green: Verbs
- Yellow: Pronouns
- Orange: Nouns

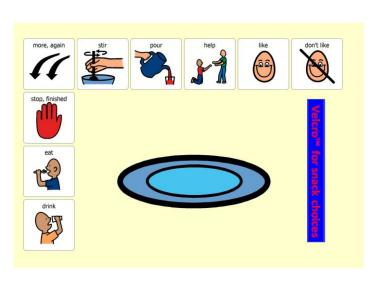
## Example- colour coding



## Examples of how low tech symbol systems can be used:

- Dinner mat
- Wallet
- Book
- Chart
- Keyring
- Lanyard
- strips













- Use the AAC system to talk to the AAC user value their method
- Modelling supports responsiveness and use of AAC for people with complex communication needs (Beck et al, 2009)
- Model as often as you can
- Point to symbols while you talk.
- For e.g. if they are watching a television programme and laughing, you could comment, "You like this", while pointing to a 'you like' symbols
- Fine to make mistakes!
- Modelling for adults with progressive conditions?

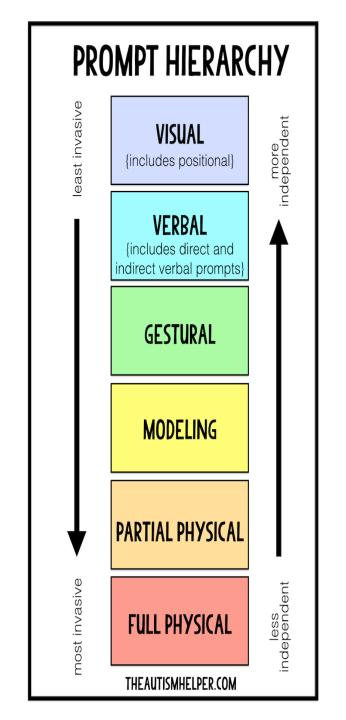
### Modelling

The average 18-month-old has been exposed to 4,380 hours of oral language at a rate of 8 hours/day from birth. A child who has a communication system (AAC) and receives speech/language therapy 2 times/week for 20-30 minutes will reach the same amount of language exposure (in their AAC language) in 84 years.

Jane Korsten, SLP

## ASD and modelling

- Consider joint attention and imitation skills
- May need to work on these skills first
- May need to provide more direct prompting initially
- But beware of prompt reliance!
- Fade prompting as soon as possible



## Closing tips and tricks



## Clear AAC guidelines

Richard looks up for 'yes':



Richard looks down for 'no':



## AAC Guidelines examples

 David uses a special stylus to point to his yes/no cards and to type on the device:



 The charger is inserted into the right side of the device and is labelled orange:



#### Making low-tech resources

- Invest in appropriate materials e.g. laminator, symbol software, keyrings and bungee cord
- Go online for inspiration or ask us-no need to reinvent the wheel!
- http://lowtechsolutions.org/
- Resource list at the end of this power point










## Thank you for listening! Any Questions?

compass@rhn.org.uk 0208 780 4500 ext 5965

https://www.rhn.org.uk/what-makes-usspecial/services/compass/

### Don't reinvent the wheel!



## Charts in other languages

Widgit
http://widgithealth.com/downloads/forprofessionals.htm



Eastern Health charts
https://www.easternhealth.org.au/sit
e/item/152-cue-cards-in-communitylanguages



#### Resource list

- http://lowtechsolutions.org/
- http://www.patientprovidercommunication.org/gallery/
- http://www.speakbook.org/
- http://amyandpals.com/communication-solutions-gallery/
- http://widgit-health.com/downloads/for-professionals.htm
- http://www.talkingmats.com/
- https://acecentre.org.uk/resources/
- https://barnsleyat.wordpress.com/2015/02/20/means-reasons-and-opportunities/
- <a href="http://praacticalaac.org/praactical/aac-vocabulary-lists/">http://praacticalaac.org/praactical/aac-vocabulary-lists/</a>
- http://aacbooks.net/book1/
- https://rerc-aac.psu.edu/aac-for-aphasia-a-review-of-visual-scenes-displayproject-webcast/
- http://praacticalaac.org/praactical/five-resources-for-making-and-using-visualscene-displays/
- https://cehs.unl.edu/aac/visual-scene-resources/
- https://www.assistiveware.com/blog/assistiveware-core-word-classroom

### Key References

Battye, A. 'Who's afraid of AAC: The UK Guide to Augmentative and Alternative Communication' (2018) Oxon: Routledge.

Baxter S, Enderby P, Evans P, Judge S. (2012) Barriers and facilitators to use of high technology augmentative and alternative communication devices: a systematic review and qualitative synthesis. International Journal of Language and Communication Disorders, 47(2): 115-129.

Beukleman, D.L., Garrett, K.L, Yorkston, K.M. (2007) *Augmentative Communication Strategies for Adults with Acute or Chronic Medical Conditions.* Paul H. Brookes Publishing Co Inc

Beukelman et al (2015) Using visual scene displays as communication support options for people with chronic, severe aphasia: A summary of AAC research and future research directions *Augmentative and Alternative Communication* 31 (3) 234-245.

Blackstone S and Berg M.H. (2003) (Social Networks: A Communication Inventory for Individuals with Complex Communication Needs and their Communication Partners. Attainment Company, California.

Communication Matters (2013) 'shining a light on AAC' http://www.communicationmatters.org.uk/shining-a-light-on-aac

## Key References

Da Fonte, M.A. & Boesch, M. (2018) *Effective augmentative and alternative communication practices:* A handbook for school-based practitioners. NY: Routledge.

Light,J. (1989) Toward a definition of communicative competence for individuals using augmentative and alternative communication systems. *Augmentative and Alternative Communication* 5:137-144

Light, J. McNaughton, D. (2014) Communicative Competence for Individuals who require Augmentative and Alternative Communication: A New Definition for a New Era of Communication Augmentative and Alternative Communication 30: 1-18

NHS England (2016) Guidance for commissioning AAC services and equipment. https://www.england.nhs.uk/commissioning/wp-content/uploads/sites/12/2016/03/guid-commsaac.pdf

Paterson H, Carpenter C.(2015) <u>Using different methods to communicate: how adults with severe acquired communication difficulties make decisions about the communication methods they use and how they experience them.</u> Disability & Rehabilitation. 37(17):1522-30.